Shinto

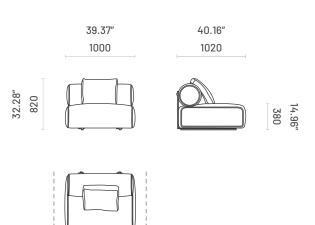
MODULAR SOFA

Shinto is a stunning modular system sofa that will revolutionize your design project. You can choose the combination you want with three different modular designs: chair, chair with chaise longue, and pouf. On the back of each module, two black texturized steel bars slide to the bottom of the sofa, featuring delicate gold stainless steel details. Sleek piping flows across this sofa to complete an exclusive design with great functionality and comfort.

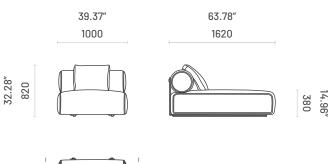


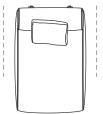
Specifications

Central Module Central Module



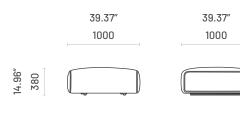
Chaise Longue Central Module Chaise Longue Central Module

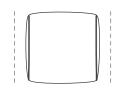




Pouf Central Module

Pouf Central Module





Technical Information

Frame

Structure: Solid pine wood, plywood and MDF Structure: Steel or stainless steel

Padding

Seat: 23kg/m3, 35kg/m3, 40kg/m3, 60kg/m3 polyurethane foam and 200gr polyester fiber Back: 23kg/m3, 30kg/m3 polyurethane foam and 200gr polyester fiber Back Cushion: mixed polyester staple fiber, feathers and 200gr polyester fiber

Materials and Finishes

Overview



Available Finishes

Fabrics	1	2	3	4
Aldan	•	•	_	_
Arno	•	•	_	_
Astoria	•	•	_	_
Avalon	•	•	_	_
Bergen	•	•	_	_
Brampton	•	•	-	_
Clarence	•	•	-	_
Columbia	•	•	-	_
Devon	•	•	_	_
Galway	•	•	_	_
Helmand	•	•	-	_
Hudson	•	•	-	_
Osaka	•	•	-	_
Provence	•	•	-	_
Synthetic Leathers				
Rupert	•	•	-	_
Natural Leathers				
Albany	-	_	-	_
Aspen	•	•	_	_
Dover	•	•	-	_
Metals				
White Texturized	_		•	_
Black Texturized	_		•	_
Silver Polished	-	_	_	•
Gold Polished	-	_	_	•
Gold Brushed	-	-	-	•
Rose Gold Matte	-	-	_	•
Onyx Polished	-	-	•	•
Smoky Black Polished			•	•

*ITEM 2 - PIPING is available in natural leather, under the condition that ITEM 1 is made from the same exact natural leather as well.

domkapa

Overview

Item	1	
	Fabric	Leather
Shinto - Central Module		\square
	4.50 lm 14.76 ft	9.00 m2 97.20 ft2
	Fabric	Leather
Shinto - Chaise Longue Central Module		\sum
	5.50 lm 18.04 ft	11.00 m2 118.80 ft2
	Fabric	Leather
Shinto - Pouf Central Module		\square
	3.00 lm 9.84 ft	6.00 m2 64.80 ft2

Packaging Information

Item Central Module	Number of Packages	Packacing Dimensions Width: 1100mm (43.31") Depth: 1100mm (43.31") Height: 880mm (34.65") Volume: 1.06m3 (37.60ft3)	Packacing Weight 69.20kg	• 152.56lb
Item Chaise Longue Central Module	Number of Packages	Packacing Dimensions Width: 1100mm (43.31″) Depth: 1720mm (67.72″) Height: 800mm (31.50″) Volume: 1.51m3 (53.45ft3)	Packacing Weight 87.00kg	0 191.80Ib
Item Pouf Central Module	Number of Packages	Packacing Dimensions Width: 1100mm (43.31″) Depth: 1100mm (43.31″) Height: 450mm (17.72″) Volume: 0.54m3 (19.22ft3)	Packacing Weight • 46.00kg	0 101.41lb